


## **TEAM Application - Auditing Users in TechBuy**

The **TEAM Application (TEAM App)** is the electronic registration/security process used for TTUHSC El Paso financial processes. This registration process allows Fund Managers to register departmental users who they deem necessary to shop, request, or approve their funds in TechBuy. Only a Fund Manager will be able to grant access to specific Banner Funds and assign roles to their departmental users for TechBuy. On an annual basis, the Fund Manager should review their funds to ensure the users and their level of access are still appropriate.

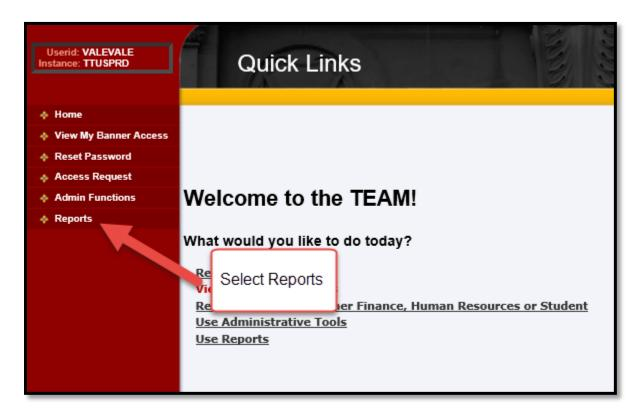
The **TEAM App** can be accessed from the WebRaider Portal under the HSC Finance El Paso tab as shown below. To begin the process of auditing, you will need to log into **TEAM App**.





TEXAS TECH UNIVERSITY HEALTH SCIENCES CENTER. EL PASO

Select Reports on the left side of the menu.



Select Financial Profile Access Report.

Select Financial Profile Access		eraider Sign Out
Report	Financial Reports	
	Financial Profile Access Report Financial Alternate Report	
	EPaf Access Reports <u>ePAF Approvers by Home Department Report</u> <u>ePAF Originators by Home Department Report</u>	
	WTE/WLR Reports	



Enter your eRaider and select Search.

<ul> <li>Home</li> <li>View My Banner Access</li> <li>Reset Password</li> <li>Access Request</li> <li>Admin Functions</li> <li>Reports</li> <li>Search Criteria:</li> <li>eRaiderID</li> <li>COAS</li> <li>If known, enter the eRaider ID and click Search</li> </ul>
---

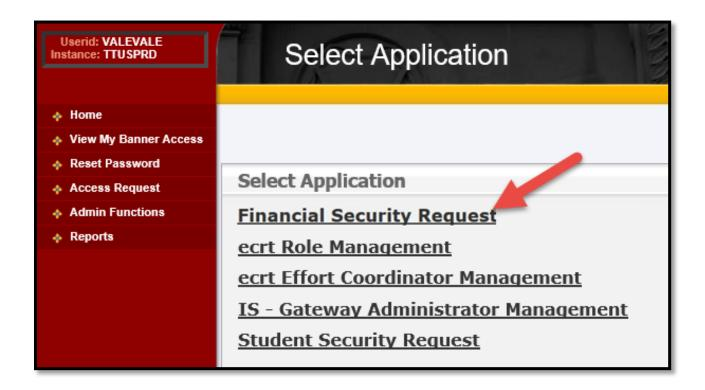
The result of the search displays the Fund, the Financial Manager for the Fund, and the security role for users of TechBuy or Direct Pay applications.

Profile Ma	aintenance		eRaider Sign Out
Search Criteria: eRaiderID valevale	COAS FUND	ORGN PROG	
E-183145 Financial Manager Approver(s): Shopper(s):	annhinoj Annette Hinojos rdiazjaq Rachel Diaz-Jaquez valevale Valerie Valencia lop91951 Mary Lopez haynes1 John Haynes truizhur Teresa Ruiz Hurtado brisagui Brisa Aguilera espibarr Esperanza Contreras		



TEXAS TECH UNIVERSITY HEALTH SCIENCES CENTER. EL PASO

To delete a user, go back to the main menu on the left and select Access Request. Select Financial Security Request.



Enter the eRaider of the user you want to delete and select Next.

Userid: VALEVALE Instance: TTUSPRD	Select User
🚸 Home	
View My Banner Access	Select Application     Select User     Select Classes     Confirmation       V Complete     Incomplete     Incomplete     Incomplete
Reset Password	V Comprete and infrocess
Access Request	
Admin Functions	eRaiderID: adriavas Search for eRaiderID
Reports	Please enter the eRaiderID or search for the eRaiderID of the person you are registering.

You will see a list with the Financial Roles for the user, choose the type of access you would like to delete. Select Next again.



Highlight the fund you want to delete the user from and select the < button. This will move the fund to the left side of the screen.

Click Submit.

EraiderId:	Adriana Vasque adriavas Approver	Z				
		Fund	Selection			
	Available FUNDs			Selecte	ed FUNDs	
			>>>< <			

If you have additional questions, please contact Finance Systems Management at FSMEIp@ttuhsc.edu.